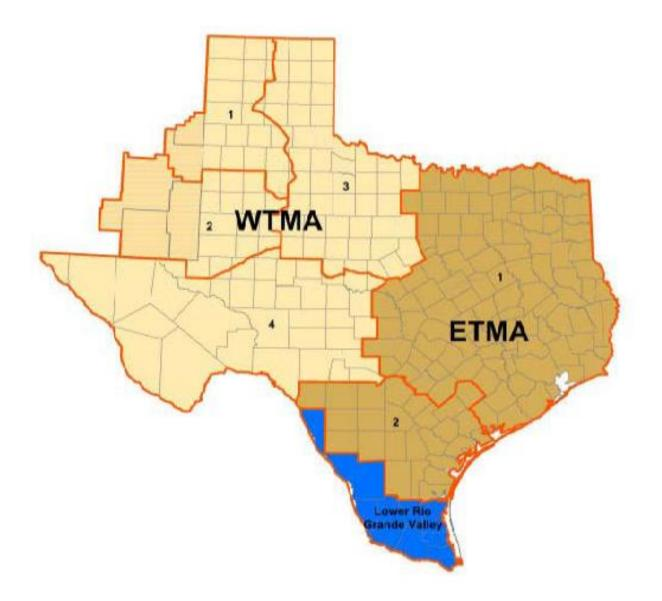
Texas Boll Weevil Eradication Foundation, Inc.

Weekly Report

For Week beginning 10/21/2024

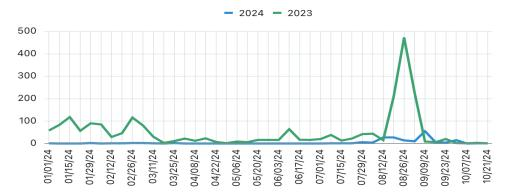


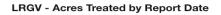
Lower Rio Grande Valley (LRGV)

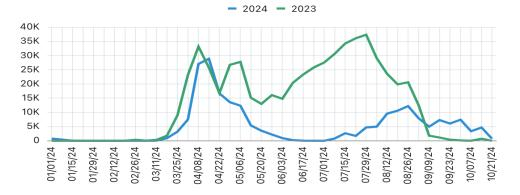
Date	Category	Description	Total
10/21/2024	COTTON ACREAGE:	Acreage Planted	118,622.00
	TRAPPING INFORMATION (Report Week):	Total Traps Inspected	33,619
		Total Weevils Captured	1
		Weevil Per Trap Average	0.00003
	TRAPPING INFORMATION (YTD):	YTD Traps Inspected	1,307,715
		YTD Weevils Captured	185
		YTD Weevils Per Trap Average	0.00015
	TREATMENT INFORMATION (Report Week):	Number of Acres Treated	738.73
	TREATMENT INFORMATION (YTD):	YTD Acres Treated	213,974.82

Year	2020	2021	2022	2023	2024 YTD
Season Long per Trap Average	. 02227	. 00162	.00195	.0011	.00015

LRGV - Weevils by Report Date







East Texas	Maintenance A	rea (ETMA)
-------------------	---------------	------------

Date	Category	Description	Total
10/21/2024	COTTON ACREAGE:	Acreage Planted	745,082.60
	TRAPPING INFORMATION (Report Week):	Total Traps Inspected	4,841
		Total Weevils Captured	0
		Week Per Trap Average	0
	TRAPPING INFORMATION (YTD):	YTD Traps Inspected	172,321
		YTD Weevils Captured	0
		YTD Weevils Per Trap Average	0
	TREATMENT INFORMATION (Report Week):	Number of Acres Treated	0.00
	TREATMENT INFORMATION (YTD):	YTD Acres Treated	0.00

Year	2020	2021	2022	2023	2024 YTD
Season Long per Trap Average	.00005	0	0	.00002	0

West Texas Maintenance Area (WTMA)

Date	Category	Description	Total
10/21/2024	COTTON ACREAGE:	Acreage Planted	5,256,034.10
	TRAPPING INFORMATION (Report Week):	Total Traps Inspected	8,324
		Total Weevils Captured	0
		Week Per Trap Average	0
	TRAPPING INFORMATION (YTD):	YTD Traps Inspected	109,342
		YTD Weevils Captured	0
		YTD Weevils Per Trap Average	0
	TREATMENT INFORMATION (Report Week):	Number of Acres Treated	0
	TREATMENT INFORMATION (YTD):	YTD Acres Treated	0

Year	2020	2021	2022	2023	2024 YTD
Season Long per Trap Average	0	0	0	0	0